HEALTH NNOVATION COMMUNITY PARTNERSHIP

Monthly Meeting
June 4, 2021

Reunión mensual 4 de junio de 2021



HICP Guiding Principles

(from our Vision and Mission document)

- 1. All participants agree to basic principles prioritizing equity, community resilience, and health in all programs and projects.
- 2. All participants agree to approach issues with an open mind, be willing to engage in dialogue, and commit to thinking boldly about solutions.
- 3. Participants will state views and ask genuine questions.
- 4. Participants will seek to avoid monologues and arguments; move to conversations where participants are curious and seek to understand various points of view.
- 5. Participants will explain reasoning and intent; share how we reach our conclusions so that others can understand our divergent reasoning.
- 6. Participants will attack the problem and not the person, organization, or institution.
- Participants will define key terms so that we can attain a shared understanding.
- 8. Participants will share all relevant information.
- 9. Participants will always arrive prepared for the meeting.
- 10. During meetings, only one person speaks at a time; we will not engage in sidebar conversations.
- 11. Participants will work to develop a comprehensive, common set of information with which to solve problems and make decisions.
- 12. Participants will jointly design next steps.

Agenda

8:45	Welcome, Meeting Overview and Guiding Principles	Bienvenida, resumen de la junta y principios rectores
8:50	LAC+USC Medical Center Update	Actualización del Centro Médico LAC + USC
9:10	USC Special Projects Update	Actualización de proyectos especiales de la USC
9:30	Rental Assistance Programs Update	Actualización de los programas de asistencia para el alquiler
9:50	Youth Experience Under COVID	Experiencia de los jóvenes durante el COVID
10:30	Partner Updates	Actualizaciones de socios

COVID-19

LAC+USC Medical Center Update

Actualizaciones del Centro Medico de LAC+ USC

Edgar Solis, Chief Operating Officer / Director de operaciones

University of Southern California

USC Special Projects Update

Actualización de proyectos especiales de la USC

David Galaviz, Community & Local Government Partnerships

Kate Weber, USC Public Exchange

Professor Esther Margulies, Graduate Program in Landscape Architecture + Urbanism

Urban Trees Initiative

A Scientific Plan for a Healthier, More Resilient Eastside L.A.













Urban Trees Initiative Team

Spatial Sciences Institute, Landscape Architecture and Urbanism, Carbon













Rachel Ablondi

Institute



Census

John Wilson

Institute

USC Spatial Sciences

USC School of

Architecture

Esther Margulies

Will Berelson

USC Earth Sciences USC Spatial Sciences

Randhawa

USC Spatial Sciences Institute

Erik Huisman

USC Spatial Sciences USC Spatial Sciences

Institute

USC Spatial Sciences Institute

University



David USC University



USC University Relations



USC University Relations



MacDonald

Institute

USC University Relations



Public Exchange



Relations

USC Dornsife Public Exchange



Marianna Babboni USC Dornsife Public Exchange

City of Los Angeles

L.A. Department of Public Works

Melinda L.A. Department of Public Works

Project Goals

- Help the City of LA plan urban forestry efforts in part of the Eastside of Los Angeles
- Determine where, how many, and what types of new trees can be added in the study site
- Use USC air quality sensors to test which tree species are most effective in absorbing pollutants
- Share our research and data with our Eastside neighbors

Timeline

August 2020 – April 2021

Project Outcomes

A baseline assessment

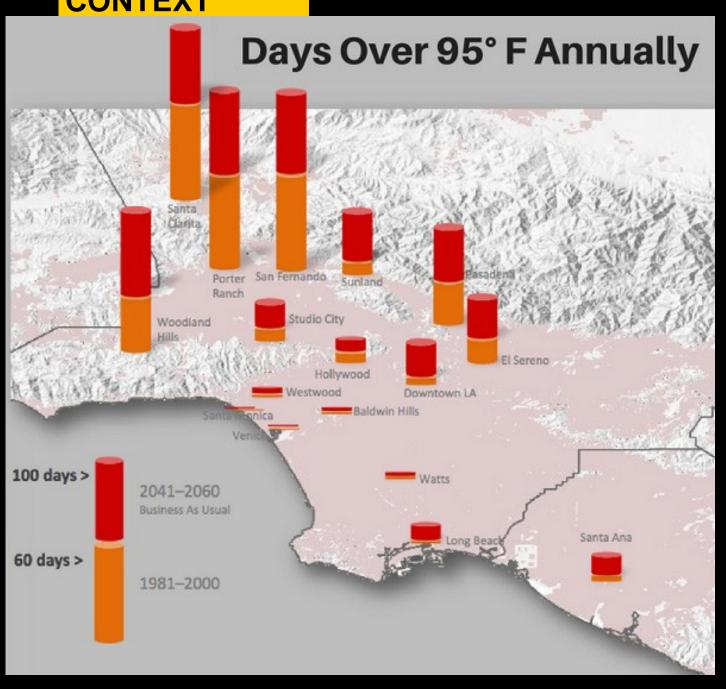
A selection of 5 candidate sites and greening scenarios

A preliminary scientific analysis of which tree species remove particulate matter

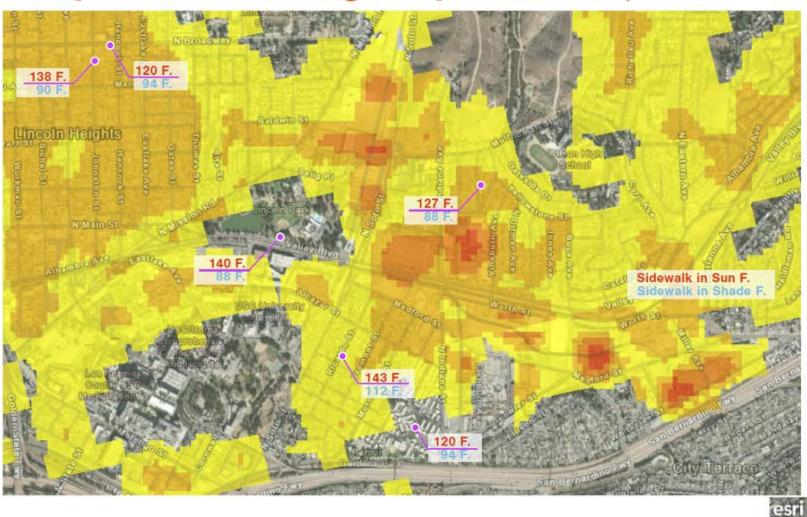
Input from community organizations and leaders in the area

PROJECT CONTEXT

Extreme Heat and Air Pollution in LA



Temperature Readings September 15, 2020



This image service contains the relative heat severity for every pixel for every city in the United States. This 30-meter raster was derived from Landsat 8 imagery band 10 (ground-level thermal sensor) from the summers of 2018 and 2019.

The Trust for Public Land, Descartes Labs, USGS | USDA FSA, Maxar, Microsoft | Esri Community Maps Contributors, County of Los Angeles, Esri, HERE, Garmin, SafeGraph, INCREMENT P, METI/NASA, USGS, Bureau of Land Management, EPA, NPS, US Census Bureau, USDA

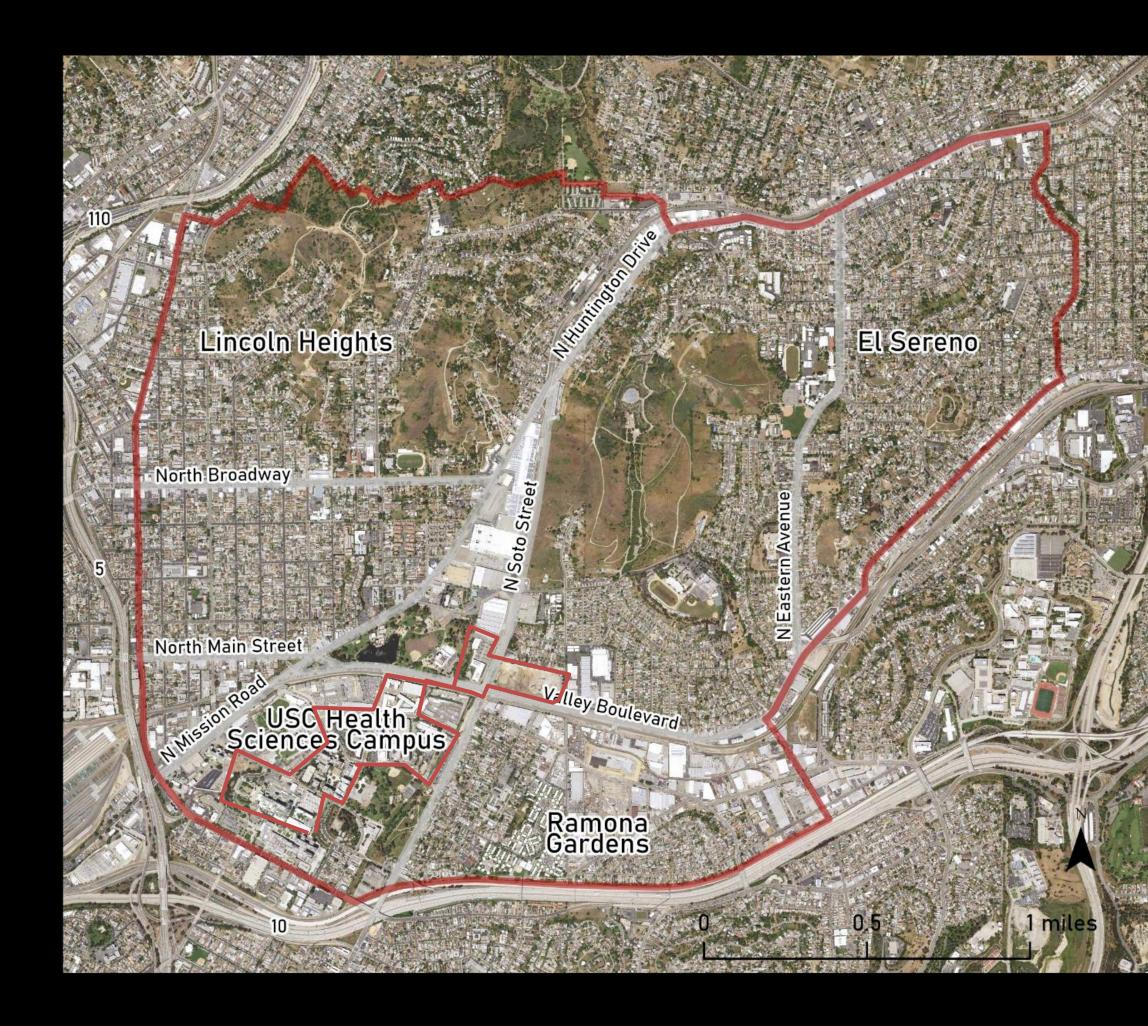
Dozens of researchers who looked at heat deaths in 732 cities around the globe from 1991 to 2018 calculated that 37% were caused by higher temperatures from human-caused warming, according to a study Monday in the journal Nature Climate Change.

September 15, 2020

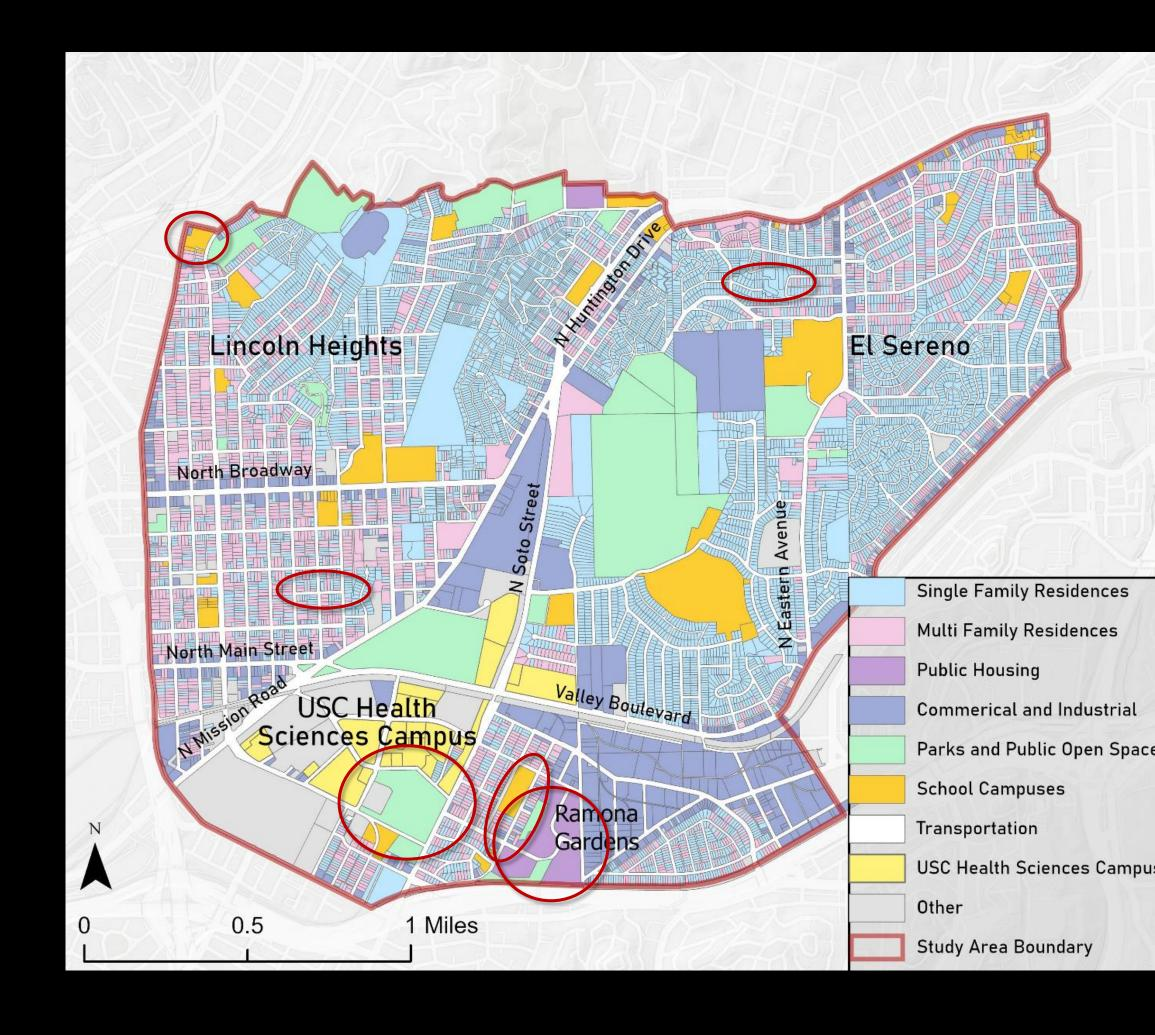




Study Site

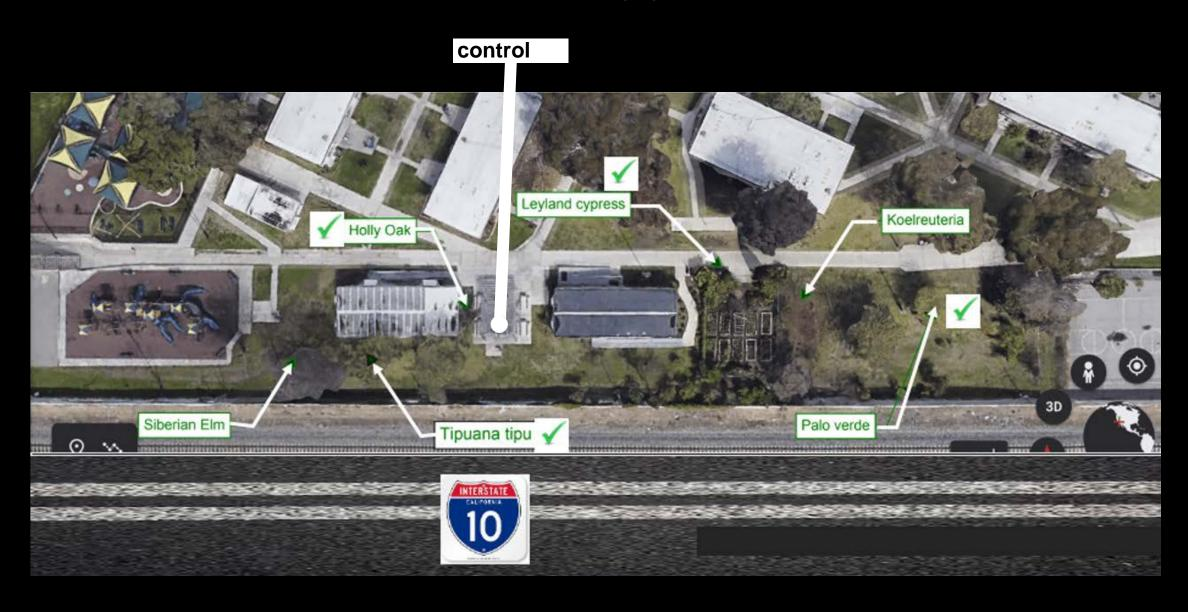


Land Use and Scenario Sites

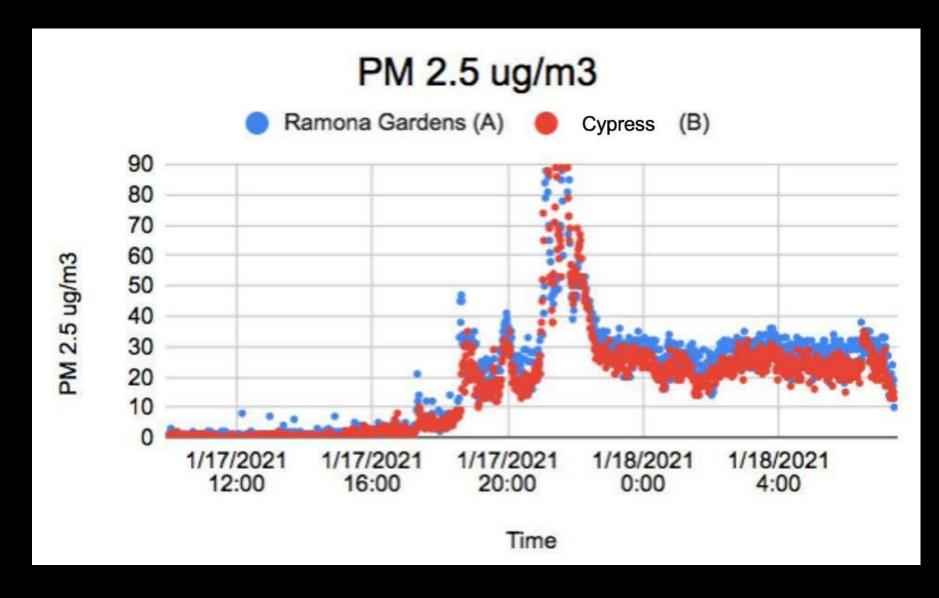


Ramona Gardens

January 17-21, 2021 Compared 4 trees to a control site

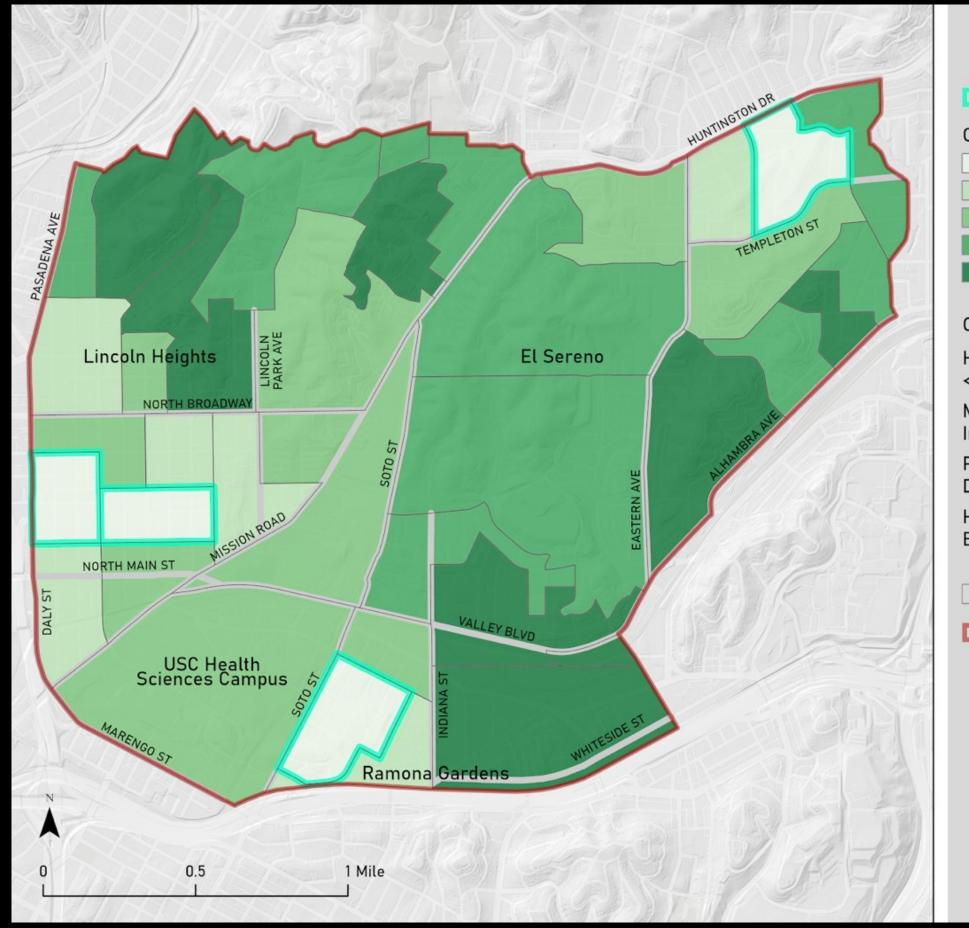


Can an individual tree make a difference? Yes



In terms of PM capture: Cypress > Palo verde > Oak = Tipu tipu

Urban Forestry Priorities



Preferred Locations

Criteria Met

Criteria:

High % > 65 and < 15 Years of Age

Median Household Income < \$45,000

Persons per Square Mile Density > 15,000

High % with Walking or Bus Commute

Census Block Groups

Study Area Boundary

5 GreeningScenarios

Wide parkway streets

Narrow parkway streets

Public parks

Elementary school campuses

Ramona Gardens public housing complex

Narrow parkway streets



New Trees in Narrow Parkway and Street — 36 Additional Trees 800 % Increase in Shade Area





Existing Narrow Parkway Street

Proposed 'Cool Street'

Community Engagement



- Two community meetings
- One City Council Districts meeting
- Four North East Trees meetings
- 40 individuals invited, representing 29 groups and organizations

"I think these trees would be super awesome. In our communities, we do not have a lot of access to green space, and we deserve to have green space in our community. I think this is something that is really important."

Michelle,

Ramona

Gardens

Residential

Advisory

Committee

FOR MORE INFORMATION

Visit our website at https://publicexchange.usc.edu/urban-trees-initiative/







Housing

Vivienda

Rental Assistance Programs Update

Actualización de los programas de asistencia para viviendas de alquiler

Greg Bonett, Public Counsel
Ruby Rivera, InnerCity Struggle

KEEP LA ROUSED





THE CRISIS ISN'T OVER!

- As of April 26th 2021, tenants in LA County accrued an estimated \$938 million in rental debt.
- Over 218,000 LA County households are behind on rent

ILA CRISIS SIGUE!

- A partir del 26 de abril de 2021, los inquilinos del condado de Los Ángeles acumularon una deuda de alquiler estimada en \$ 938 millones.
- Más de 218,000 hogares del condado de Los Ángeles están atrasados en el pago de la renta

EMERGENCY MEASURES SET TO EXPIRE JUNE 30 MEDIDAS DE EMERGENCIA SE EXPIRAN EL 30 DE JUNIO

Unless extended, many tenants could face eviction on July 1st or be sued in small claims court for rent debt on August 1st

A menos que se extiendan, muchos inquilinos podrían enfrentar el desalojo el 1 de julio o ser demandados en corte de reclamos menores por deudas de alquiler el 1 de agosto.

Could face wage garnishment - Podrian enfrentar embargo de sueldo

Visit stayhousedla.org if you receive a notice from your landlord Visiten stayhousedla.org si reciben aviso de su propietario

State rental assistance is available, but has been difficult for tenants to access and can still leave tenants in debt.

Asistencia estatal esta disponible, pero ha sido dificil aceder y aun puede dejar inquilinos endeudados.

Visit housingiskey.com if you need to apply for rental assistance Visiten housingiskey.com si necisita solicitar asistencia para el alquiler.

WHILE CORPORATE LANDLORDS ARE MAKING MILLIONS MIENTRAS PROPIETARIOS CORPORATIVOS ESTAN GANANDO MILLONES

Invitation Homes, the nation's largest landlord of single-fanmily residences, collected \$50 million more last year than in 2019, a 30% increase, Mid-America Apartment Communities, which owns around 100,000 units, saw operating profits increase by 60% last year, by far the company's biggest-ever increase.

Invitation homes, el propietario de residencias unifamiliares más grande del país, recaudó \$ 50 millones más el año pasado que en 2019, un aumento del 30%, Mid-America Apartment Communities, que posee alrededor de 100,000 unidades, experimentó un aumento de 60% en las ganancias operativas el año pasado, el mayor aumento en la historia de la compañía.

DEBT FREE RECOVERY PLAN TO KEEP LA HOUSED PLAN DE RECUPERACIÓN SIN DEUDA PARA MANTENER L.A. ALOJADOS

- 1 ADDRESS THE GAPS IN RENTAL ASSISTANCE ABORDAR LAS DEFICIENCIAS EN LA ASISTENCIA DE ALQUILER
- 2 ELIMINATE COVID-19 HOUSING DEBT ELIMINAR DEUDA DE VIVIENDA POR COVID-19

3 END EVICTIONS & COLLATERAL CONSEQUENCES OF RENT DEBT PREVENIR DESALOJOS Y CONSEQUENCIAS COLATERALES DE LA DEUDA DE ALQUILER





TAKE ACTION - TOMEN ACCION

- Endorse the Platform Respaldar la plataforma http://bit.ly/KLAHendorse
- Sign the Petition-Firma la Peticion http://bit.ly/keeplahoused
- Provide Public Comment at June 8th BOS Meeting in favor of motion by Sup. Solis to study how to resolve rent debt and support tenants.
 - Dar comentario público en la reunión de la Junta de Supervisores el 8 de junio en favor de nuestra moción

http://bit.ly/takeactionklah

Youth

Juventud

Youth Experience Under COVID-19

Experiencia juvenil durante COVID-19

Stephanie Medina and Cassandra Castillo, Invest in Youth Coalition

Tanya Ortiz-Franklin, LAUSD Board Member

Paula Helu-Brown, PhD, LMFT, Mount Saint Mary's University

Dr. Nava Yeganeh, Acute Communicable Disease Control Program, LA County Department of Public Health

Stephanie Medina & Cassandra Castillo



Health Innovation Community Partnership June 4, 2021

Tanya Ortiz Franklin

LA Unified School Board Member





achieve.lausd.net/bd7



bd7@lausd.net



(213) 241-6385



lausdbd7

LAUSD Path to Recovery

Health and Safety

Nation-leading standards for safe school campuses

Accelerate Learning


Instructional supports for all learners

Mental Wellness

Resources dedicated to whole child

Supports for Specialized Populations

Intensive supports for students with unique needs



Consistent focus on equity to meet the needs of students



LAUSD Recovery: Vaccination Program

 https://achieve.lausd.net/covidvaccineappt or (213) 328-3958



- Vaccination access to students ages 12-18 and their families
- 25 vaccination sites throughout LA with community partners
- 250 secondary schools mobile vaccination
- 5,000 first dose of student vaccinations to date
- https://dailypass.lausd.net for easy student appointments
- Ages 12-15 adult presence required
- Ages 16-17 consent forms required (available on website)
- Public Service Announcements @laschools @lausdbd7



LAUSD Recovery: Learning & Wellness

• \$5.5 billion in state and federal recovery dollars (\$1.2B already spent)



- LAUSD is hiring! Teachers, social workers, psychologists, custodial staff,
 IT support, licensed vocational nurses, teachers assistants and more!
- Certificated apply at https://teachinla.com
- Classified apply at https://lausdjobs.org
- Upcoming Board discussions https://laschoolboard.org
 - June 8th (includes Partners for Student Success)
 https://achieve.lausd.net/Page/16480
 - June 15th Budget & Local Control Accountability Plan
 - June 17th & 21st Accelerating Learning & Wellness
 - June 22nd Budget Approval



LAUSD Recovery: Specialized Populations

- Black students: Black student achievement plan and investments
- High & highest need schools: Student Equity Needs Index \$700 million
 - directly to schools
- Youngest learners: Primary Promise
- Students with disabilities: Additional staff
- Food distribution daily, including Grab & Go for students staying online
- Summer learning available for all!
 http://achieve.lausd.net/summer2021



June 22nd - July 23rd

Visit Achieve.lausd.net/summer2021 for all the exciting details!

Programs for all currently enrolled Los Angeles Unified students in TK - 12th grade

A Few Summer Highlights

- On-campus and online options
- Full-day (8:30 a.m. 6:00 p.m.) on-campus programs available
- For credit classes available

Meals available for participating students

Please visit

<u>Achieve.lausd.net/summer2021</u>

for application details



Adolescent Mental Health



- 12 -17 developmentally (not always coincides with chronological age)
- They seek differentiation and individuation (usually from parents/caregivers)
- Characterized by attachment to peers and peer-reliant self esteem
- Learning becomes increasingly difficult with distractions

Psychological Disorders and COVID-19

• Visits to the hospital related to mental illness increased by 31% during the pandemic in ages 12-17.

Main Concerns have been:

- Anxiety
- Depression
- Sleep disorders
- Stress

There has also been an increase in eating disorders.





- Race
- Ethnicity
- Gender
- Sexuality
- Religion
- Immigration Status

What else has been happening alongside a pandemic? All of this might be impacting mental health. Let's not minimize other issues or think of only one thing.

Red Flags/Warning Signs

- Constant irritability and anger
- Persistent sleep disturbances

Lasting behavioral changes


- Neglecting responsibilities often
- A stop or noticeable decrease in doing things they enjoyed or distancing from friends and family
 - Lasting changes in eating
 - Getting sick frequently (GI)

Suicide in Adolescents

Myths and Taboos

Talk and Ask Direct Questions:

- "Have you thought of hurting or killing yourself?"
- Don't become alarmed, don't get angry or make them feel guilty about their thoughts/feelings.
- Seek help from a specialist.



What to do?



Don't stop asking "How are you?"



Listen whenever they are ready to speak



Recognize how hard it is to be a teenager during these times



Give them choices and help promote their independence



Structure and responsibilities can help

Areas of Support

1

Give them their own space and be available to listen:

 If there isn't enough room in the home all the time, try to allow them time in the bathroom or other spaces for a bit of privacy every day. Be ready to listen when they are ready to talk.



Don't put too much pressure on academic achievement but support and celebrate success:

 It is normal to fall a bit behind. Talk through what might be difficult for them and offer support so they can catch-up once they are able to focus.



Make sure there is still some structure in place:

 With some school, chores and responsibilities, but also time for them to spend with friends (online or in-person when possible) and on hobbies.

Areas of Support

 Don't emphasize or make comments about weight gain or physical appearance, but support outdoor activities when desired (no pressure):

Many people have gained weight and spent their days in sweatpants or PJ's during the pandemic, this is perfectly normal. They also might be wanting to get out and exercise and might need encouragement or support, however too much focus on this from parents/caregivers/schools can backfire.

 Social media can be a source of both support and stress:

Make sure to talk about it and that the teen has other non-media outlets such as a trusted friend or relative to talk to and confide in. Realize sometimes social media can be their only lifeline.

Contact info and Resources



phelu@msmu.edu



@dra.paulahb

https://teenlineonline.org/

https://theyouthalliance.com/resources/help-hotlines/

DMH Helpline 24/7 : <u>1-800-854-7771</u>

COVID-19 Cases and Vaccination for Pediatrics

Children and COVID-19

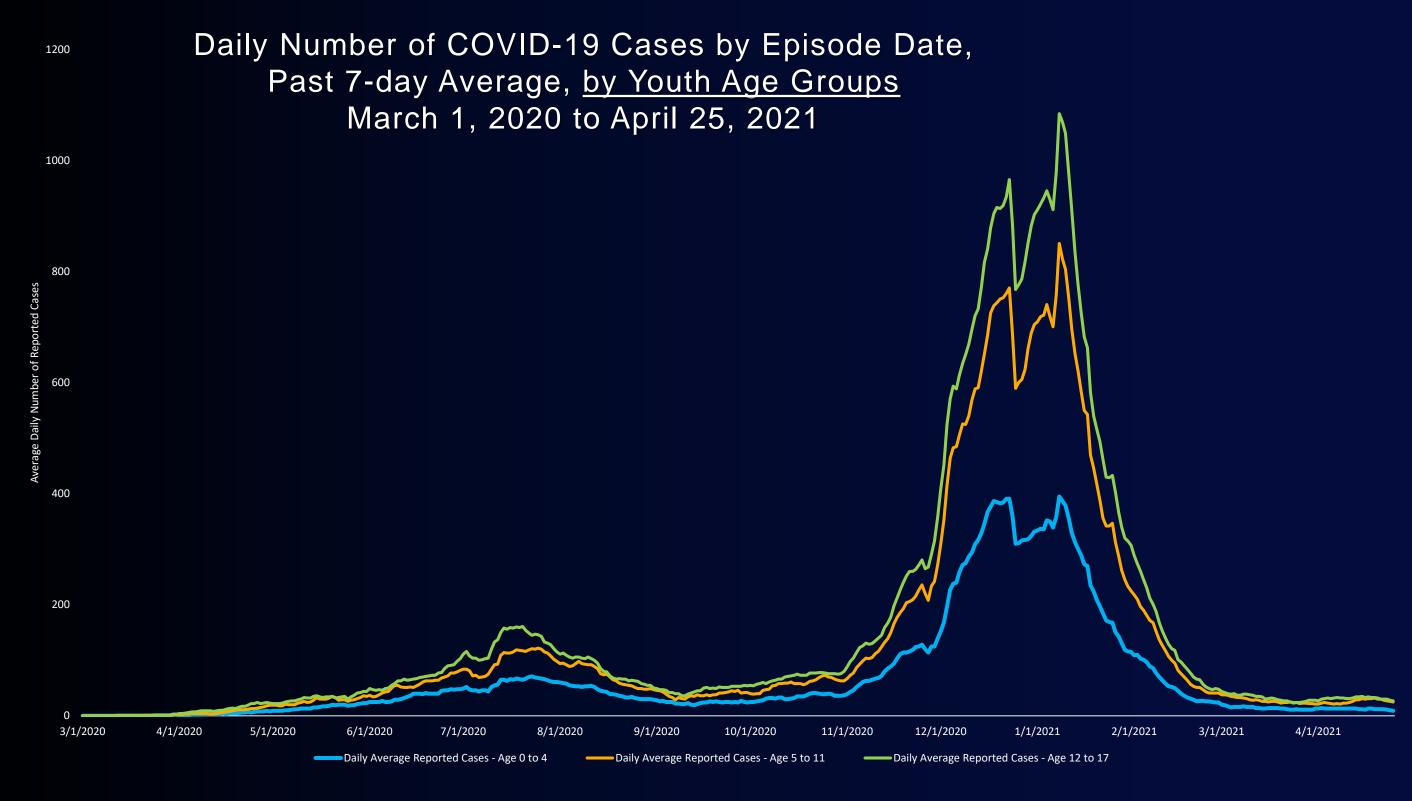
3,782,000 million children in the US have been diagnosed with COVID-19

- Roughly 1-2% are hospitalized
- Over 300 deaths

Serious disease and death are less common in children; however, COVID-19 has indirectly impacted their health and well-being through

- School closures
- Cessation of important activities for children's development, including specialized therapy services, sports and social gatherings
- Loss of family members
- Loss of familial sources of income

Vaccines are critical for children's health and provide a pathway to return to more normal activities





Cumulative Deaths by youth Age groups, March 1, 2020 – April 25, 2021*

		Cumulative Deaths
Age	0-4 years	1
	5-11 years	0
	12-17 years	4



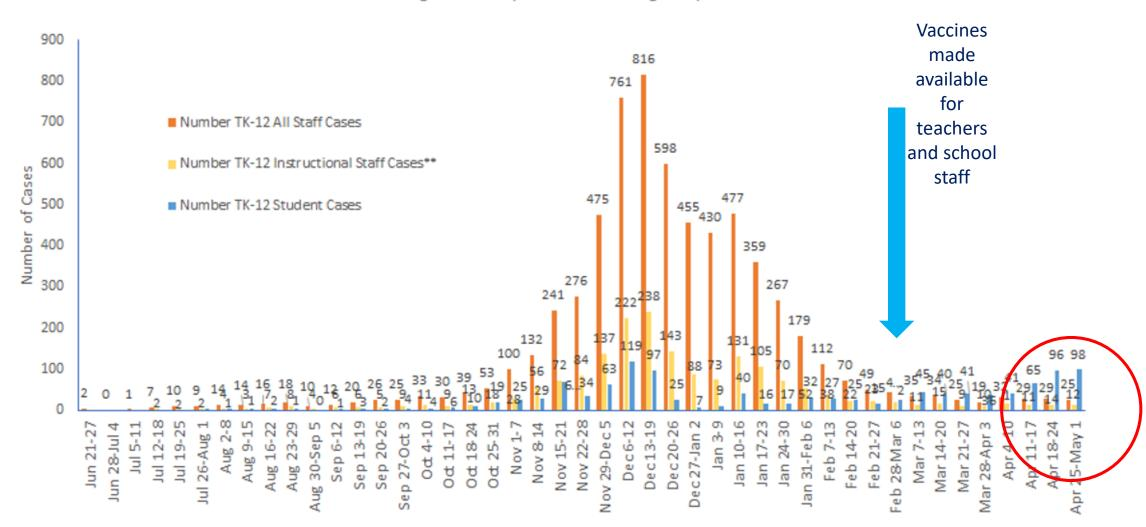
^{*}Excluding Long Beach and Pasadena

COVID Impact in Schools

COVID-19 Cases in K-12 Schools and Programs Serving School-Aged Children in Los Angeles County

Figure 7. Student and Staff COVID-19 Cases in K-12 Schools and Programs Serving School-Aged Children by Week, LA County, Data as of 5-4-2021

COVID-19 Cases in K-12 Schools and Programs Serving School-Aged Children by Week, Los Angeles County, June 2020 through May 2021



Los Angeles Pediatric COVID-19 Vaccine

- Children and adolescents comprise 21% of the population in Los Angeles County
 - Since April 15th, 253,131 adolescents 16-17 years of age have been eligible for the Pfizer-Biontech COVID-19 vaccine
 - 111,773 (44%) received one dose of vaccine
 - Food and Drug Administration expanded Pfizer vaccine eligibility to include 502,674 youth 12-15 years of age with vaccines beginning May 13th for this age group
 - 109,078 (21.7%) received one dose of vaccine

Pediatric vaccine Plan

School-based Clinics

- FQHC school-based clinics
- Wellbeing Centers/Planned Parenthood
- School Nurse

School-site Pop-up Clinics

 FQHC/Pharmacy/ACH/Provider Partner

Primary-care Pediatricians and Family Practice

- AAP
- VFC and Primary care provider onboarding

CALIFORNIA

covid19.lacounty.gov

Summer Programs

5/02/2021

School-based Clinics

- There are 62 permanent School Based Clinics
 - 82% of the school-based clinics are in HPI+ zip codes
- 19 of the school-based clinics are actively administering COVID-19 vaccines
- Capacity at school-based clinics ranges from 100-500 per day

Wellbeing Centers

- 27 DPH Wellbeing Centers supported by Planned Parenthood Los Angeles (PPLA).
- PPLA clinicians staff the Wellbeing Centers one day per week, providing the opportunity to administer 30 vaccines per day per site
- PPLA will receive vaccine to a central clinic and reposition vaccine to the Wellbeing Centers for each vaccine clinic
- The first vaccine event was held at Esteban Torres High School School on 5/26

Pop-up School Clinics

- Vaccine clinics held at a school one time or on a semi-regular basis
- Pop-up clinics utilize school grounds such as a parking lot, gymnasium, or auditorium
- 21 school districts in HPI+ regions have been partnered with at least one vaccine partner for school site pop-up clinics
- There are currently 118 school sites
 providing vaccine clinics and 69% are in HPI+ regions

School Site Clinic Calendar – June 6-12

SYMBOL	SCHOOL	SYMBOL	SCHOOL
1	EASTSIDE UNION ELEMENTARY	42	WEST COVINA UNIFIED SCHOOL
2	LANCASTER ELEMENTARY	43	ROSEMEAD ELEMENTARY
3	GORMAN ELEMENTARY	44	GARVEY ELEMENTARY
4	WESTSIDE UNION ELEMENTARY	45	MOUNTAIN VIEW ELEMENTARY
5	HUGHES-ELIZABETH LAKES ELEM	46	BASSETT UNIFIED SCHOOL
6	WILSONA ELEMENTARY	47	WALNUT VALLEY UNIFIED SCHOOL
7	PALMDALE ELEMENTARY	48	HACIENDA-LA PUENTE UNIF SCHOOL
8	KEPPEL UNION ELEMENTARY	49	MONTEBELLO UNIFIED SCHOOL
9	CASTAIC UNION ELEMENTARY	50	SANTA MONICA-MALIBU UNIF SCH
10	SAUGUS UNION ELEMENTARY	51	VALLE LINDO ELEMENTARY
11	ACTON-AGUA DULCE UNIF SCHOOL	52	ROWLAND UNIFIED SCHOOL
12	SULPHUR SPRINGS UNION ELEM	53	WHITTIER CITY ELEMENTARY
13	NEWHALL ELEMENTARY	54	CULVER CITY UNIFIED SCHOOL
14	SNOWLINE JOINT UNIFIED SCHOOL	55	EL RANCHO UNIFIED SCHOOL
15	LA CANADA UNIFIED SCHOOL	56	INGLEWOOD UNIFIED SCHOOL
16	LOS ANGELES UNIFIED SCHOOL	57	EAST WHITTIER CITY ELEMENTARY
17	AZUSA UNIFIED SCHOOL	58	LOS NIETOS ELEMENTARY
18	CLAREMONT UNIFIED SCHOOL	59	LOWELL JOINT ELEMENTARY
19	GLENDALE UNIFIED SCHOOL	60	DOWNEY UNIFIED SCHOOL
20	PASADENA UNIFIED SCHOOL	61	SOUTH WHITTIER ELEMENTARY
21	MOUNT BALDY JOINT ELEMENTARY	62	LITTLE LAKE CITY ELEMENTARY
22	BONITA UNIFIED SCHOOL	63	LENNOX ELEMENTARY
23	DUARTE UNIFIED SCHOOL	64	LOWELL JOINT ELEMENTARY
24	GLENDORA UNIFIED SCHOOL	65	LYNWOOD UNIFIED SCHOOL
25	BURBANK UNIFIED SCHOOL	66	EL SEGUNDO UNIFIED SCHOOL
26	MONROVIA UNIFIED SCHOOL	67	WISEBURN ELEMENTARY
27	ARCADIA UNIFIED SCHOOL	68	HAWTHORNE ELEMENTARY
28	LAS VIRGENES JOINT UNIF SCHOOL	69	COMPTON UNIFIED SCHOOL
29	SAN MARINO UNIFIED SCHOOL	70	NORWALK-LA MIRADA UNIFIED SCHO
30	BALDWIN PARK UNIFIED SCHOOL	71	PARAMOUNT UNIFIED SCHOOL
31	TEMPLE CITY UNIFIED SCHOOL	72	BELLFLOWER UNIFIED SCHOOL
32	SOUTH PASADENA UNIFIED SCHOOL	73	LAWNDALE ELEMENTARY
33	SAN GABRIEL UNIFIED SCHOOL	74	MANHATTAN BEACH UNIFIED SCHOOL
34	CHARTER OAK UNIFIED SCHOOL	75	ABC UNIFIED SCHOOL
35	SANTA MONICA-MALIBU UNIF SCH	76	REDONDO BEACH UNIFIED SCHOOL
36	BEVERLY HILLS UNIFIED SCHOOL	77	TORRANCE UNIFIED SCHOOL
37	COVINA VALLEY UNIFIED SCHOOL	78	LONG BEACH UNIFIED SCHOOL
38	BEVERLY HILLS UNIFIED SCHOOL	79	HERMOSA BEACH CITY ELEM
39	EL MONTE CITY ELEMENTARY	80	PARAMOUNT UNIFIED SCHOOL
40	ALHAMBRA UNIFIED SCHOOL	81	PALOS VERDES PENINSULA U SCH
41	POMONA UNIFIED SCHOOL		

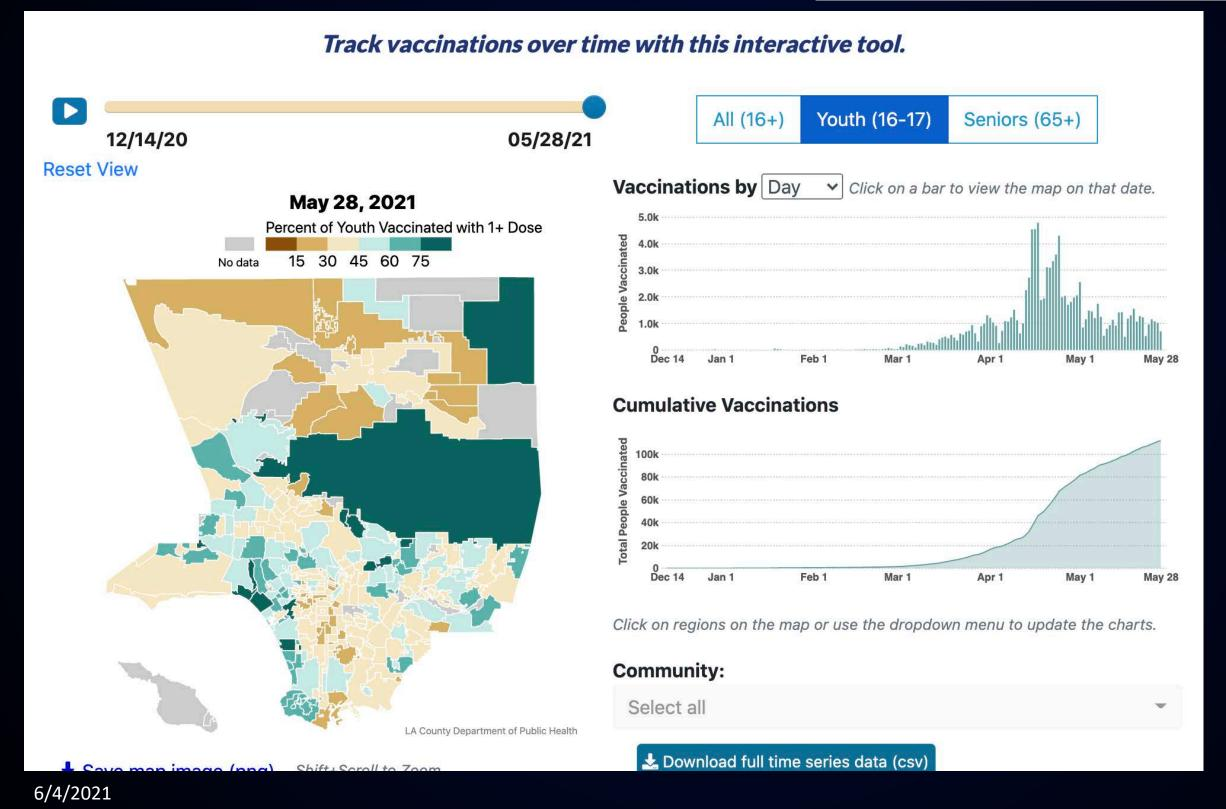
6	7	8	9	10	11	12
Centennial HS 2-5pm 1st dose, Kaiser, Pfizer & J&J (300)	Dominquez HS 8:30- 7:30, St John's,Pfizer	Markham MS 9- 11:45am & 1:30-3:45, Watts Healthcare, Moderna	Animo Pat Brown HS 8-5pm, St. John Mobile Team, Pfizer, Capacity:300 1st dose	Markham MS 3- 11:45am & 1:30-3:45, Watts Healthcare, Moderna	Gompers MS South LA, 10-4pm, Kedren, 1st dose, Pfizer and J&J	Maclay MS 8:30- 11:30am, Northeast Valley Health, Pfizer, Moderna and J&J, Capacity:110
	South East HS 11- 4pm, John Wesley Health Institutue, Pfizer	Crenshaw HS 8-5pm, THE Clinic, Pfizer	Gage MS, Northeast Community Clinic, Pfizer, Moderna	Maclay MS 8:30- 11:30am, Northeast Valley Health, Pfizer, Moderna and J&J, Capacity:100	Crenshaw HS 8-5pm, THE Clinic, Pfizer	Hollenbeck MS 8- 4pm, Clinica Romero, Moderna
	Magnolia Science Academy (1) 9:30- 3pm, Southern CA Medical Center Pfizer	Dominquez HS 8:30- 7:30, St John's,Pfizer	Crenshaw HS 8-5pm, THE Clinic, Pfizer	Crenshaw HS 10- 6pm, THE Clinic, Pfizer	Dominquez HS 8:30- 5:30, St John's,Pfizer	Gompers MS South LA, 10-2pm, Kedren, 2nd dose, Pfizer and J&J
	Placerita Junior HS, Albertsons,Pfizer	Clinton Elementary School 9-5, St John's,Pfizer	Clinton Elementary School 3-5, St John's,Pfizer	Centennial HS 2-5pm, Kaiser Permanente, 1st dose , Capacity: 300	Clinton Elementary School 3-5, St John's,Pfizer	South Pasadena MS,USC Pharmacy, Pfizer, Capacity:200, 2nd dose
	Acton Agus Dulce USD, Mobile Unit, Pfizer	South East HS 9- 4pm, John Wesley Health Institutue, Pfizer,	South East HS 9- 4pm, John Wesley Health Institutue, Pfizer,	Dominquez HS 8:30- 7:30, St John's,Pfizer	South East HS 9- 4pm, John Wesley Health Institutue, Pfizer,	Crenshaw HS 8-5pm, THE Clinic, Pfizer
	Adams MS, Beach Cities District, Pfizer	Magnolia Science Academy (2) 3:30- 3pm, Southern CA Medical Center Pfizer	Esteban Torres 8- 3pm, Planned Parenthood, Pfizer	Clinton Elementary School 9-5, St John's,Pfizer		Dominquez HS 7- 3:30, St John's,Pfizer
				South East HS 9- 4pm, John Wesley Health Institutue, Pfizer,		Clinton Elementary School 9-3, St John's,Pfizer
						Animo Westside Charter MS 8-5pm, St. Johns Mobile Team 2, Pfizer, Capacity:300 1st dose

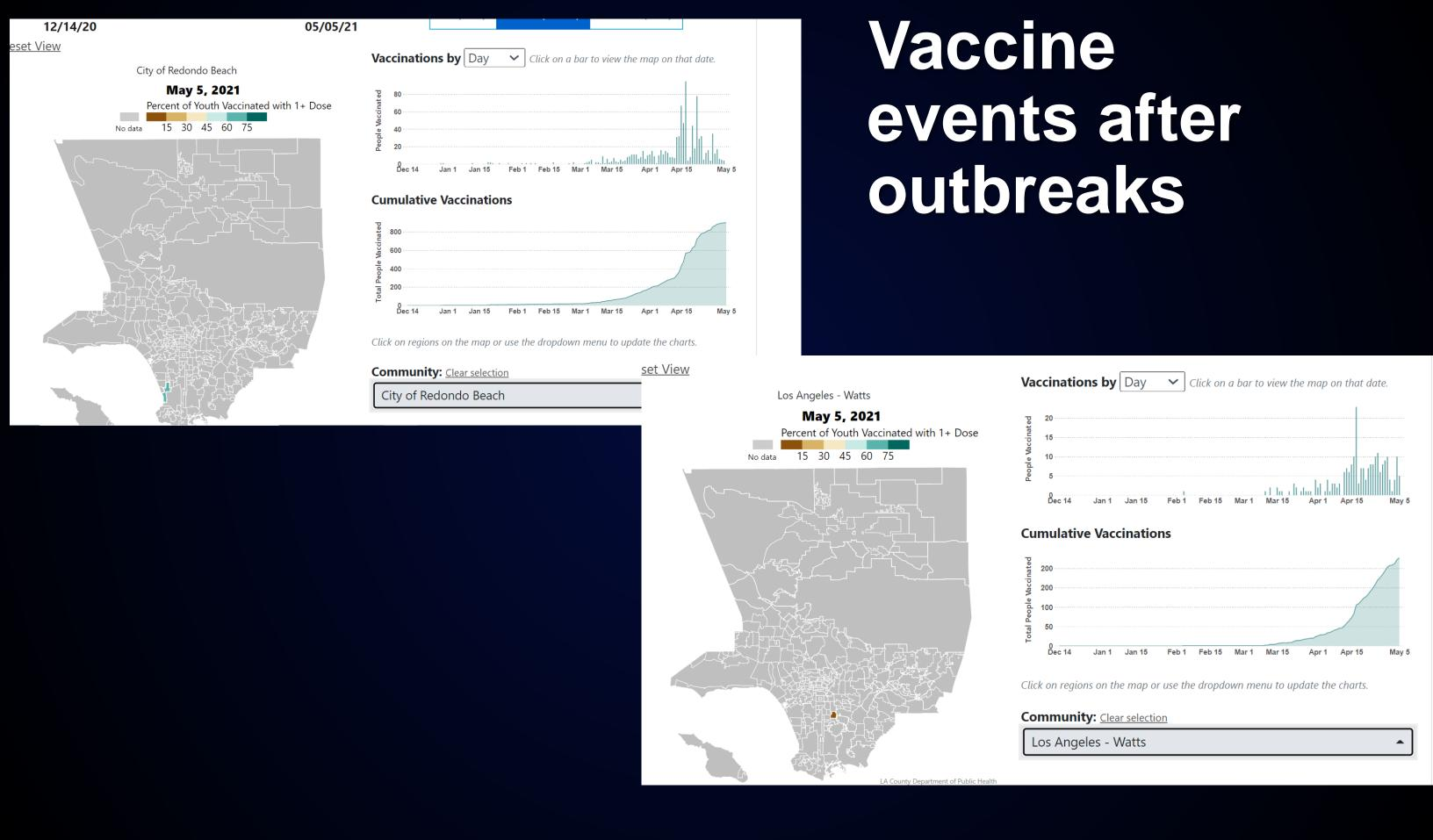
Summer Programming

- Ongoing planning
 - LA County Parks and Rec
 - Dodgers RBI, Parks after Dark, Free Concerts
 - Training Parks & Rec staff about vaccines
 - Education session for youth followed by vaccine clinics at Our Spot Teen Summit in June
 - LA City Parks and Rec
 - Summer Night Lights
 - YMCA
 - Vaccine clinics planned at nine YMCA locations starting in June
 - Boys and Girls Club Alliance
 - Vaccine clinics planned at four B&GC locations in June
 - Heart of LA

DPH Vaccine Dashboard

http://publichealth.lacounty.gov/media/coronavirus/vaccine/vaccine-dashboard.htm#selectcity





Two-Week Case Incidence, Hospitalization, and Death Rates per 100,000 People and Cumulative Percent Vaccinated by Race/Ethnicity May 9 - May 22, 2021

Race/ Ethnicity	Case Incidence Rate	Hospitalization Rate	Death Rate	% With ≥1 Vaccine
Black	37	7.98	0.74	41%
Latino	22	6.57	0.62	48%
White	17	4.18	0.34	63%
Asian	8	1.46	0.28	71%



Who isn't getting vaccinated? Percent of LA County Residents With At Least 1 Dose of Vaccine as of May 28, 2021

	12-15	16-17	18-29	30-49	50-64	65-79	80+
Black/African American	10	21	24	35	49	66	59
Latinx	12	32	37	45	61	7 5	57
American Indian/Alaska Native	23	41	53	61	54	71	66
White	28	51	54	60	58	82	71
Asian	34	67	70	69	71	82	66

Benefits of vaccine

- Skip quarantine following a known exposure if asymptomatic
- Skip screening testing
- Take part in outdoor activities and recreation without mask except for crowded settings
- Travel without pre/post testing and quarantine in the US
- Protect your loved ones
- Protect yourself

VACCINATE LA COUNTY

DON'T WAIT TO VACCINATE

EVERYONE 16+ IS ELIGIBLE BENEFITS OF BEING FULLY VACCINATED:



Travel with less restrictions on testing and quarantine



Provide additional protection to loved ones



Enjoy more activities with friends and family without fear



LA County can reopen faster, safer, and stronger

Find a location near you at VaccinateLACounty.com





COVID-19

The Risk is Still Real:

Teenager COVID-19 Vaccine PSA

El riesgo sigue siendo real:PSA de la vacuna COVID-19 para adolescentes

Noelani and Monica Alcaraz

Partner Updates

Actualizaciones de socios

CA Low Cost Auto Insurance

Seguro de auto de bajo costo en CA

Sally Kim, California Department of Insurance





- State program
- Liability Auto Insurance
- Must qualify (low to moderate income)
- Good or New Drivers
- Premium is under \$500 for "good" drivers
- www.MyLowCostAuto.com
- •866-602-8861
- Watch YouTube video
- https://www.youtube.com/watch?v=uRGVJaxuZ7k&t=2s
- For Outreach and materials contact Sally Westlake sally.kim@insurance.ca.gov

Next Meeting: Friday, July 2, 2021

Próxima reunión: viernes 2 de julio de 2021

www.hicpla.org

